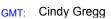


MONTHLY MEMBERSHIP PROGRESS REPORT

District 14 B

Results as of: 2/29/2016

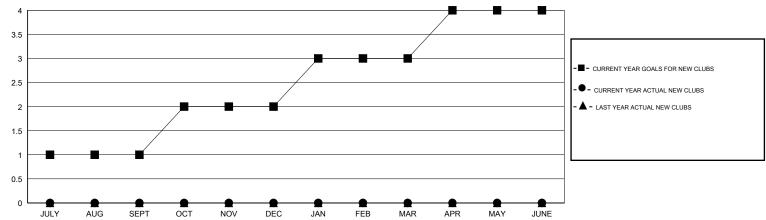


LOCATION PENNSYLVANIA

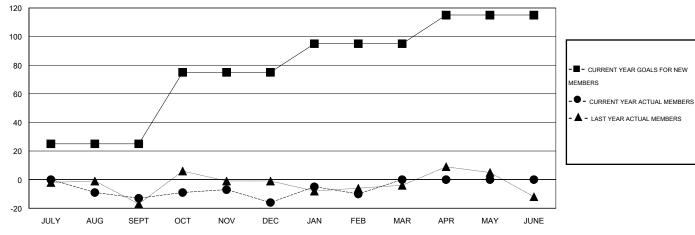
		O A	- 1
iN/	11	C.A	·

		Clubs					Members		
RESULTS FOR 2015-2016				RESULTS FOR 2015-2016					
QUARTER	NEW CLUB GOAL	NEW CLUBS	DROPPED CLUBS	NET GAIN/LOSS	QUARTER	NEW MEMBER GOAL	CHARTER AND NEW MEMBERS ADDED	DROPPED MEMBERS	NET GAIN/LOSS
JULY/AUG/SEPT	1	0	0	0	JULY/AUG/SEPT	25 50	14 31	27 34	-13 -3
OCT/NOV/DEC JAN/FEB/MAR	1	0	0	0	OCT/NOV/DEC JAN/FEB/MAR	20 20	21	15	-5 6

GOALS AND ACTUAL NEW CLUBS CUMULATIVE



GOALS AND ACTUAL MEMBERS CUMULATIVE



DROPPED CLUBS: 0 DROPPED MEMBERS		15 CLUBS OF 34 ADDED 1 OR MORE NEW MEMBERS	GENDER DISTRIB MALE FEMALE	589 (68.65%)	
DECEASED CLUB CANCELLED	12 0	CLICK HERE FOR HEALTH ASSESSMENT DATA	FAMILY UNIT MEMBERS		99
OTHER	64	ASSESSIMENT DATA	HEAD OF HOUSEHOLD	49	
TOTAL	76		NON-HEAD OF HOUSEHO	DLD	50